

Laura's Real State
GROUP

its great to meet you



Heather Fetherston

Realtor®, Buyer Specialist

I am excited to be part of the team and help buyers find the homes of their dreams. I am passionate about helping others and want to make the buying process journey a fun and rewarding experience. I have lived in Jefferson County for over 25 years, and bring enthusiasm and great energy into the real estate industry. I currently live in Jefferson with my husband Greg, and three children. I enjoy outdoor activities, reading, and spending time with family and friends.

LET'S CONNECT



920.723.7163



Heather@LaurasRealEstateGroup.com



LaurasRealEstateGroup.com



facebook.com/LaurasRealEstateGroup




@LaurasRealEstateGroup



pinterest.com/laurasrealestategroup



linkedin.com/in/heather-fetherston-36b9a2a



MEET THE TEAM



Laura Flood

Broker/CEO, Realtor® CLHMS, ABR, CRS, e-PRO, GRI, CNE

I have been a full-time realtor for over 27 years and am the owner of Laura's Real Estate Group. I have cultivated a family-first, positive, and motivated team. Helping you find your place you love to be is so important to me, and I appreciate the opportunity to help clients achieve their real estate dreams.



Crystal Cramer

Director of Listings & Systems

With more than 10 years of experience within the Real Estate industry and 20+ years of office experience, I am very familiar with all of our Real Estate Systems and processes and I love to assist our Laura's Real Estate Group of agents. I live locally with my husband and our 3 amazing boys. I enjoy spending time with my family, going to the lake, and reading in my free time.



Emma Vodenlich

Realtor®

I am thrilled to have the tools and skills to help sellers and buyers through their housing journey in a flawless manner. I am from the Lake Country area in Waukesha County and am also very familiar with the Jefferson and Walworth County areas. I would love to help any buyer or seller through the process, and can promise to do so with patience and motivation!

MEET THE TEAM



Joe Sikora

Realtor®

One of my greatest joys in life is helping others and having the ability to help clients with one of their biggest investments is truly rewarding.

I live just outside of Jefferson with my two beautiful daughters and have lived in Waukesha and Jefferson counties for the majority of my life, giving me valuable knowledge of the market and landscape in our area. Outside of work, I enjoy sports, coaching, and am passionate about the outdoors. "Only a life lived for others is a life worthwhile" A. Einstein



Ava Stelter

Realtor®

Growing up in the world of construction and property investing, I have always been passionate about becoming a real estate agent and helping homeowners buy, sell, and invest in the perfect property. I am thrilled to be a part of Laura's Real Estate Group, where I am surrounded by experienced agents who are dedicated to making our client's real estate process as seamless as possible. I am from Lake Mills, Wisconsin, and I am currently a student at UW-Madison pursuing degrees in Finance and Entrepreneurship. I am very excited to use patience, positive energy, and an unmatched work ethic to assist buyers and sellers in the Jefferson and Dane County areas on their journey!

TO BUYING A HOME

	FIND THE RIGHT AGENT
2	FIND THE RIGHT AGENT
3	PREPARE FINANCES
4	GET PRE-APPROVED
5	START HOME SHOPPING
6	MAKE AN OFFER
7	ORDER AN INSPECTION
8	REVIEW INSPECTION REPORT
9	APPRAISAL ORDERED
10	SCHEDULE THE MOVE
11	CLOSING DAY



FIND THE RIGHT AGENT

Buying a home is one of the most significant purchases in a lifetime. It is essential to have an experienced team of agents in your corner, always looking out for your best interests. A buyer agent's fiduciary responsibility is to represent the buyer and to ensure that they are protected.

After all, a seller has someone in their corner. A listing agent has an allegiance to the seller. Their goal is to get the seller top dollar for their home. There is incredible value in having someone working for YOUR best interests when buying a home.



GETTING YOU IN THE DOOR

We will narrow down the homes that fit your unique wants and needs and get you in the door! We look at dozens of homes every week and can help you identify the highlights and potential problems within a home.

HANDLING CHALLENGING CONVERSATIONS

When repairs or changes in price need to be made, we will be your guide and handle requesting any repairs or changes in price to the sellers.

STAYING ON TOP OF THE PAPERWORK

Buying a home involves many types of documentation. We have the experience and knowledge to navigate real estate contracts. Ensuring that nothing is overlooked and that you truly understand what a paper means before ever signing on the dotted line.

ON YOUR SIDE

A buyer's agent will represent your best interests. With a pulse on the local market and a sound understanding of how various amenities affect a home's value, we will make sure we submit a competitive offer on the right house for you.

NEIGHBORHOOD EXPERT

Our team works daily in neighborhoods with inspectors, contractors and negotiating with sellers. We have the market knowledge you need to get you the home of your dreams at the best price! Understanding the local real estate market is essential when making an offer on a house.

PROBLEM SOLVER

We will work hard to protect all of your interests and take on any issues that may arise throughout the entire process. We work tirelessly to make sure buying a home is a fun and stress-free process.

AFFORDABILITY

The seller typically pays the commission for both the seller's agent and the buyer's agent.

BUYER REPRESENTATION

Signing a Buyer Agency Agreement in Wisconsin can offer several advantages for both the buyer. Here are some of the key benefits:

Representation:

By signing a buyer agency agreement, the buyer ensures that they have representation from a real estate agent who is legally bound to act in their best interests. This means the agent is obligated to negotiate on behalf of the buyer, disclose all pertinent information, and provide expert advice throughout the home buying process.

Dedicated Service:

The agreement establishes a dedicated relationship between the buyer and the agent. The agent commits to providing personalized service tailored to the buyer's needs, preferences, and budget.

Access to Listings:

Buyers working under a buyer agency agreement may gain access to exclusive listings that are not available to the general public. This can give them an edge in finding properties that meet their criteria before they hit the open market.

Market Expertise:

A buyer's agent and their team have in-depth knowledge of the local real estate market, including pricing trends, neighborhoods, schools, amenities, and more. This expertise can be invaluable in helping buyers make informed decisions and secure the best possible deal.

Negotiation Support:

Buying a home involves a lot of negotiation, from the initial offer to counteroffers, inspections, repairs, and closing costs. Having a skilled negotiator on their side can help buyers navigate these negotiations effectively and potentially save them money. This is especially important when we're in markets with multiple offers.

Benefits of having

BUYER REPRESENTATION

Streamlined Process:

Working under a buyer agency agreement can streamline the home buying process by providing clear expectations and guidelines for both parties. This can help avoid misunderstandings and ensure a smoother transaction overall.

Confidentiality:

The agreement may include provisions for confidentiality, protecting the buyer's sensitive information and negotiation strategies from being disclosed to sellers or their agents.

Legal Protection:

Both the buyer and the agent are protected by the terms of the agreement, which outlines their rights, responsibilities, and any recourse in case of disputes or breaches of contract.

Overall, signing a buyer agency agreement in Wisconsin can offer buyers peace of mind, expert guidance, and a competitive advantage in the real estate market. However, it's essential for buyers to carefully review the terms of the agreement and ensure they understand their rights and obligations before signing.

PREPARE FINANCES



Mortgage lenders recommend that you not buy a home that is more than 3 to 5 times your annual household income. If you are not purchasing a home with cash, you will need a mortgage pre-approval provided by your mortgage lender. A lender will work with you to secure a loan that meets your needs. Some buyers are concerned with keeping their monthly payments as low as possible; others want to make sure that their monthly payments never increase.

CHECK YOUR CREDIT

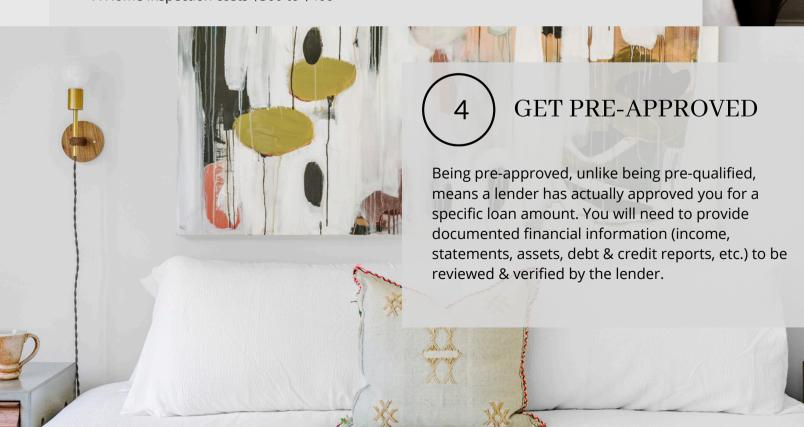
A mortgage requires a good credit score. You can improve your score by:

- Paying down credit card balances
- Continuing to make payments on time
- Avoid applying for a new credit card or car loan until you have been approved
- Avoid making big purchases until you have been approved
- If possible, avoid job changes until you have been approved and have closed on your new home

SAVE CASH FOR A DOWN PAYMENT & OTHER EXPENSES

In order to make your dream of buying a home a reality, you will need to save cash for your down payment, earnest money, closing costs & home inspection.

- A Down Payment is typically between 3.5% & 20% of the purchase price.
- Earnest Money is money you put down to show you're serious about purchasing a home. It's also known as a good faith deposit.
- Closing Costs for the buyer run between 2% & 5% of the loan amount
- A Home Inspection costs \$300 to \$400





GET qualified

TYPE OF LOAN	MINIMUM CREDIT SCORE	DOWN PAYMENT
VA LOAN	620	NO DOWN PAYMENT
USDA LOAN	620	NO DOWN PAYMENT
FHA LOAN	580+ 500-579	3.5% 10%
203K LOAN	640	3.5%
CONVENTIONAL 97	620	3%
CONVENTIONAL LOAN	640	5-20%

INCOMEqualifications

QUALIFYING INCOME

W-2 Income/Salary
Income from part-time jobs
Income from a second Job
Overtime & Bonuses
Seasonal jobs
Self-employed Income
Alimony & child support (Documentation required)

NON-QUALIFYING INCOME

Income from the lottery
Gambling
Unemployment pay
Single bonuses
Non-occupying co-signer income
Unverifiable income
Income from rental properties

NEEDED documents

W2's from the past 2 years
3 months worth of pay-stubs
Bank statements (past 3 months)
Previous 2 years of tax returns
List of your debts & assets
Divorce Decree
Additional income documents



START TOURING HOMES IN YOUR PRICE RANGE

Time to start shopping! We will take notes on all the homes we visit. It can be hard to remember each home's details, so take pictures or video to help you remember each home and review the notes you have written. Once we have found THE house for you, we will present an appropriate offer based on recent sales and current buyer activity in the area and the value of the property in its current condition.



TIP

Evaluate the neighborhood and surrounding areas

- •Are the surrounding homes well maintained?
- •How much traffic is on the street?
- $\hbox{\bf \cdot} Is it conveniently located to schools, shopping, restaurants, \& parks?$



MAKE AN OFFER

WHEN TO MAKE AN OFFER:

So you have found THE house! Congrats! When the demand is higher than the number of homes available in today's market, it is important to act fast!

HOW MUCH TO OFFER:

We will sit down and look at recent sales, current buyer activity in the area, and the value of the property in its present condition. Putting all this information together, we will help you determine the price that you would like to offer.

SUBMITTING AN OFFER

There are some components to an offer that makes it more appealing to the sellers.

Put Your Best Foot Forward

We will work together to discuss your options and create your very best offer. Depending on the circumstances, you may have only one chance to have your offer considered.

•Put Down a Healthy Earnest Deposit

A large earnest money deposit shows the seller you are serious. 1% in our market is customary.

·Cash Talks

A transaction that is not dependent on receiving loan approval is more attractive to the seller.

Shorter Inspection Periods

Try shortening the inspection period to 10 days.

•Write the Seller a Letter

We can help make your offer stand out by writing a personal letter to the seller, telling them about yourself, and explaining why you fell in love with their home.

•Offer a Seller Preferred Closing Date

Some sellers prefer to close within 30 days, especially sellers with a vacant home. Other sellers may need moving time. We will try to offer the date that works best for the seller to make your offer more attractive.





THE PROCESS

AFTER YOU SUBMIT AN OFFER

THE SELLER COULD

•ACCEPT THE OFFER

•REJECT THE OFFER

This happens if the seller thinks your offer isn't close enough to their expectations to further negotiate.

•COUNTER-OFFER

A counter-offer is when the seller offers you different terms. If this happens, you can:

•ACCEPT THE SELLER'S COUNTER-OFFER

•REJECT THE SELLER'S COUNTER-OFFER

•COUNTER THE SELLER'S COUNTER-OFFER

You can negotiate back and forth as many times as needed until you reach an agreement or someone chooses to walk away.

OFFER IS ACCEPTED - CONGRATS!

You will sign the purchase agreement and you are now officially under contract! This period of time is called the contingency period. Now inspections, appraisals, or anything else built into your purchase agreement will take place.

ORDER AN INSPECTION

During the inspection period, you will schedule an inspection with a reputable home inspector to do a thorough investigation of the home. Once this is complete, the inspector will provide us with a detailed report. You can accept the issues as-is or request the seller to address some or all of the findings. We will be mindful and reasonable on smaller items while being very cautious and vigilant of potentially significant issues.







REVIEW INSPECTION REPORT

Issues can arise after the home inspection, and those issues may result in another round of negotiations for credits or repairs depending on the current market and situation.

- **1. Ask for a credit for the work that needs to be done.** Likely, the last thing the seller wants to do is repair work.
- 2. Think "big picture" and don't sweat the small stuff. Tile that needs some caulking, or a leaky faucet can easily be fixed. Repairs are still up for negotiation, and perhaps a small credit would help with closing costs.



APPRAISAL ORDERED

Your lender will arrange for a third-party appraiser to provide an independent estimate of the value of the house you are buying. The appraisal lets all parties involved know that the price is fair. The loan file then moves on to the mortgage underwriter for final review.

When approved, you will receive your final commitment letter that includes the final loan terms & percentage rates.

Property Title Search

This ensures that the seller truly owns the property, and that all existing liens, loans or judgments are disclosed.

Homeowner's Insurance

You'll need insurance for the new home prior to closing. This will protect against things like fire, storms and flooding.

10) scheduling YOUR MOVE

AFTER SIGNING

- Finalize mortgage
- Schedule home inspection
- •Declutter! Sort through every drawer, closet, cupboard & shelf, removing items you no longer need or like. Donate or sell items that are in good condition
- •Get copies of medical records and store them with your other important documents
- •Create an inventory of anything valuable that you plan to move
- •Get estimates from moving companies

4 WEEKS TO MOVE


- •Give notice if you are currently renting
- Schedule movers/moving truck
- ·Buy/find packing materials
- Start packing

2 WEEKS TO MOVE

- •Get quotes for home insurance
- Schedule a time for closing
- •Contact utility companies (water, electric, cable)
- •Change address: mailing, subscriptions, etc.
- Minimize grocery shopping
- Keep on packing

1 WEEKS TO MOVE

- •Obtain certified checks for closing or wiring instructions
- Schedule and attend the final walkthrough
- Finish packing
- •Clean
- •Pack essentials for a few nights in your new home
- •Confirm delivery date with the moving company. Write directions to the new home, along with your cell phone number





11) closing day

CLOSING DISCLOSURE

Lenders are required to provide you with a closing disclosure at least three days before closing. This will show you what your final loan terms and closing costs will be. You will have three days to review the statement. This is done to ensure that there are no surprises at the closing table. If there is a significant discrepancy between the loan estimate and the closing disclosure, you must notify your lender and title company immediately.

FINAL WALKTHROUGH

We will do a final walkthrough of the home within three days of closing to check the property's condition. This final walkthrough takes about a half-hour. We will make sure any repair work that the seller agreed to make has been done.

CLOSING TABLE

Who will be there:

- Your agent
- · The seller
- The seller's agent
- A title company representative
- Your loan officer

The closing typically happens at the title company. You will be signing lots of paperwork, so get your writing hand warmed up! Some of the papers you will be signing include the deed of trust, promissory note, and other documents.

DOWN PAYMENT FUNDS

Your lender will be in touch with you a few days before closing. Most title companies will require you to wire your down payment funds to the title company before closing. Your lender and the title company will get you these details.

BRING TO CLOSING

- Government-issued photo ID
- Copy of the sales contract
- · Homeowner's insurance certificate

CLOSING DAY

Closing is when you sign the paperwork. Typically, the closing period takes four to six weeks. During this time, the earnest money is held in escrow, where your money is kept safe until the transaction is complete.

RECEIVE YOUR KEYS

Congratulations! It was a lot of hard work, but you are now officially a homeowner!! Time to move in and enjoy your new home.